

SUNDAY, JUNE 18TH

ballyhoo

Step 1






Step 2 Step 3

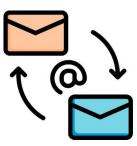
Choose your template



Email us the details







Step 1: Choose Your Template

Pick your favorite design from our pre-made templates. Keep the message simple and add your own image!

















Step 2: Customize Your Design

After choosing a design take a look at what's needed for your customized template!







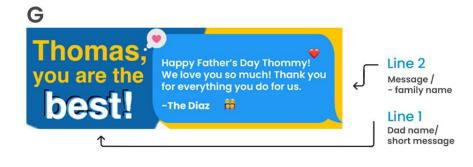


Step 2: Customize Your Design

After choosing a design take a look at what's needed for your customized template!









Step 3: Send the Info!

Send us an email with the details to Malcolm@ballyhooboats.com

PROVIDE THE FOLLOWING INFO:

- 1. The letter of the design you chose
- 2. The text you'd like included for your specific design
- 3. Attach pictures (if necessary). Feel free to send us multiple pictures, our team can choose what works best!



Looking to customize your own design?

Reach out to our team for additional information on design requests!

Example:

